

57 YEARS STAYING INSPIRED

### COLLECTION



QUALITY SINCE 1964









# # timeless Values

contents

8–9 Certifications 10–11 Our values

#### Our collection

12 Aura

44 Alina

76 Erofili

108 Phaedon

140 Paris

172 Iokasti 20 Aias

> 52 Calypso

84 Electra

116

Athena

148

Platon

180

Gaia

92 Hermes

124

Nisos

28

60

Nefeli

Dareios

156 Iason

> 188 Ekavi

36 Kalliroi

<mark>68</mark> Alkistis

100 Hephaestus

132 Antigone

164 Ariadne

196 Iro

#### Our collection

204 Kriton 212 Armonia 220 Ikaros



Bed bases & bases accessories

239 Easy base

240 Bonnell base

243 Extra bed base

244 Relax system support

248–249 Bed skirts 251-253 Sofa bed 241 Pocket 7 zones base


245 Relax system support plus

254–255 Armchair bed 242 Storage base

246–247 Bed bases legs

256-257 Bed stool

258-259 Bed bench



### Certifications

All GRECO STROM products are manufactured to the strictest specifications as defined by the European Union and have their production processes certified by international certification Institutions **Bureau Veritas, LRQA Business Assurance, Swiss Approval International & MIRTEC SA.** 

Design, production, quality control & distribution of the company's products have been certified according to ISO 9001 International Quality Management System, ISO 14001 International Environmental Management System, ISO 13485 International Medical Quality System.

With absolute respect to the environment, **GRECO STROM** belongs to the innovators of the alternative packaging management system in collaboration with the **Greek Recycling Recovery Company.** 

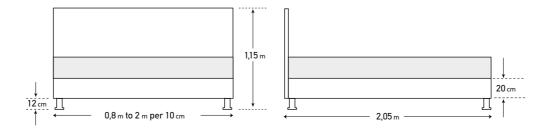


**IT'S A BEDTIME STORY** 





The timeless value of handmade. Made with taste by experienced craftsmen.



The dimensions are indicative of a bed that can accommodate a 160 × 200 mattress up to 25 cm height.
 Dimension deviation +/- 3 cm







### AURA

Produced in all desired dimensions.



### #auracolor



Produced in a wide variety of fabrics and colours.







### #auraoptions

MATTRESS DIMENSIONS (W×L)	80-90-100 cm x 200 cm	110-120-130 cm x 200 cm	140-150-160-170 cm x 200 cm	180-190-200 cm x 200 cm
Detachable headboard fabric	-	-	-	-
Detachable base fabric	$\checkmark$	$\checkmark$	$\checkmark$	$\checkmark$
Fabric or leather option	$\checkmark$	$\checkmark$	$\checkmark$	$\checkmark$
Leg option	$\checkmark$	$\checkmark$	$\checkmark$	$\checkmark$
Bed skirt option	$\checkmark$	$\checkmark$	$\checkmark$	$\checkmark$
POCKET 7 ZONES base option	$\checkmark$	$\checkmark$	$\checkmark$	$\checkmark$
BONNELL base option	$\checkmark$	$\checkmark$	$\checkmark$	$\checkmark$
EASE base option	$\checkmark$	$\checkmark$	$\checkmark$	$\checkmark$
STORAGE base option	$\checkmark$	$\checkmark$	$\checkmark$	$\checkmark$
EXTRA BED base option	$\checkmark$	-	-	-
RELAX SYSTEM SUPPORT base option	Available only in dimension (W) 80 & 90 x (L) 200	-	Available only with bed dimension 160x200 cm "adapts to the base 2 pcs in dimension (W) 80 X (L) 200 cm"	Available only with bed dimension 180x200 cm "adapts to the base 2 pcs in dimension (W) 90 X (L) 200 cm"
RELAX SYSTEM SUPPORT PLUS base option	Available only in dimension (W) 80 & 90 x (L) 200	-	Available only with bed dimension 160x200 cm "adapts to the base 2 pcs in dimension (W) 80 X (L) 200 cm"	Available only with bed dimension 180x200 cm "adapts to the base 2 pcs in dimension (W) 90 X (L) 200 cm"

#### <u>Notes:</u>

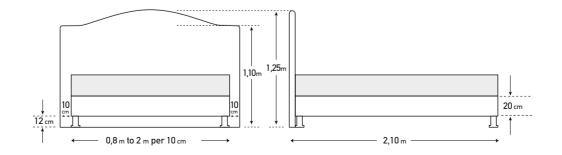
\* Beds with POCKET 7 ZONES BASE, BONNELL BASE & EASE BASE bases can adjust to A & B category bed legs. (page 242)

\* Beds with a STORAGE BASE can adjust category C bed legs and headboard heights can be modified. (page 243)

\* Beds with EXTRA BED BASE do not have legs and only a bed skirt can be adjusted - open pleat. (page 244)

\* Dimension deviation +/- 3 cm





The dimensions are indicative of a bed that can accommodate a 160 × 200 mattress up to 25 cm height.
 Dimension deviation +/- 3 cm





and the second

1.00





Produced in all desired dimensions.



### #aiascolor



Produced in a wide variety of fabrics and colours.







# #aiasoptions

MATTRESS DIMENSIONS (W x L)	80-90-100 cm x 200 cm	110-120-130 cm x 200 cm	140-150-160-170 cm x 200 cm	180-190-200 cm x 200 cm
Detachable headboard fabric	-	-	-	-
Detachable base fabric	$\checkmark$	$\checkmark$	$\checkmark$	$\checkmark$
Fabric or leather option	$\checkmark$	$\checkmark$	$\checkmark$	$\checkmark$
Leg option	$\checkmark$	$\checkmark$	$\checkmark$	$\checkmark$
Bed skirt option	$\checkmark$	$\checkmark$	$\checkmark$	$\checkmark$
POCKET 7 ZONES base option	$\checkmark$	$\checkmark$	$\checkmark$	$\checkmark$
BONNELL base option	$\checkmark$	$\checkmark$	$\checkmark$	$\checkmark$
EASE base option	$\checkmark$	$\checkmark$	$\checkmark$	$\checkmark$
STORAGE base option	$\checkmark$	$\checkmark$	$\checkmark$	$\checkmark$
EXTRA BED base option	$\checkmark$	-	-	-
RELAX SYSTEM SUPPORT base option	Available only in dimension (W) 80 & 90 x (L) 200	-	Available only with bed dimension 160x200 cm "adapts to the base 2 pcs in dimension (W) 80 X (L) 200 cm"	Available only with bed dimension 180x200 cm "adapts to the base 2 pcs in dimension (W) 90 X (L) 200 cm"
RELAX SYSTEM SUPPORT PLUS base option	Available only in dimension (W) 80 & 90 x (L) 200	-	Available only with bed dimension 160x200 cm "adapts to the base 2 pcs in dimension (W) 80 X (L) 200 cm"	Available only with bed dimension 180x200 cm "adapts to the base 2 pcs in dimension (W) 90 X (L) 200 cm"

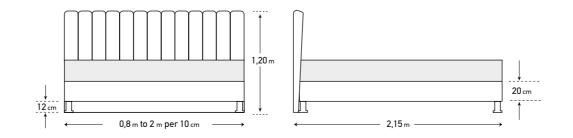
#### S Notes:

\* Beds with POCKET 7 ZONES BASE, BONNELL BASE & EASE BASE bases can adjust to A & B category bed legs. (page 242)

\* Beds with a STORAGE BASE can adjust category C bed legs and headboard heights can be modified. (page 243)

\* Beds with EXTRA BED BASE do not have legs and only a bed skirt can be adjusted - open pleat. (page 244)

\* Dimension deviation +/- 3 cm



The dimensions are indicative of a bed that can accommodate a 160 × 200 mattress up to 25 cm height.
 Dimension deviation +/- 3 cm









Produced in all desired dimensions.



# #dareioscolor



Produced in a wide variety of fabrics and colours.







# #dareiosopti@ns

MATTRESS DIMENSIONS (W×L)	80-90-100 cm x 200 cm	110-120-130 cm x 200 cm	140-150-160-170 cm x 200 cm	180-190-200 cm x 200 cm
Detachable headboard fabric	-	-	-	-
Detachable base fabric	$\checkmark$	$\checkmark$	$\checkmark$	$\checkmark$
Fabric or leather option	$\checkmark$	$\checkmark$	$\checkmark$	$\checkmark$
Leg option	$\checkmark$	$\checkmark$	$\checkmark$	$\checkmark$
Bed skirt option	$\checkmark$	$\checkmark$	$\checkmark$	$\checkmark$
POCKET 7 ZONES base option	$\checkmark$	$\checkmark$	$\checkmark$	$\checkmark$
BONNELL base option	$\checkmark$	$\checkmark$	$\checkmark$	$\checkmark$
EASE base option	$\checkmark$	$\checkmark$	$\checkmark$	$\checkmark$
STORAGE base option	$\checkmark$	$\checkmark$	$\checkmark$	$\checkmark$
EXTRA BED base option	$\checkmark$	-	-	-
RELAX SYSTEM SUPPORT base option	-	-	-	-
RELAX SYSTEM SUPPORT PLUS base option	-	-	-	-



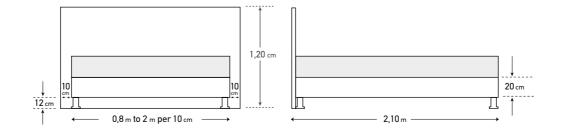
#### Notes:

\* Beds with POCKET 7 ZONES BASE, BONNELL BASE & EASE BASE bases can adjust to A & B category bed legs. (page 242)

\* Beds with a STORAGE BASE can adjust category C bed legs and headboard heights can be modified. (page 243)

\* Beds with EXTRA BED BASE do not have legs and only a bed skirt can be adjusted - open pleat. (page 244)

\* Dimension deviation +/- 3 cm



The dimensions are indicative of a bed that can accommodate a 160×200 mattress up to 25 cm height.
 Dimension deviation +/- 3 cm



### #kalliroi







<u>\_\_\_</u>

Produced in all desired dimensions.



#### **#kalliroicolor**





Produced in a wide variety of fabrics and colours.





## #kalliroising









### #kalliroiopti@ns

MATTRESS DIMENSIONS (W×L)	80-90-100 cm x 200 cm	110-120-130 cm x 200 cm	140-150-160-170 cm x 200 cm	180-190-200 cm x 200 cm
Detachable headboard fabric	$\checkmark$	$\checkmark$	$\checkmark$	$\checkmark$
Detachable base fabric	$\checkmark$	$\checkmark$	$\checkmark$	$\checkmark$
Fabric or leather option	Available only with fabric	Avalaible only with fabric	Available only with fabric	Available only with fabric
Leg option	$\checkmark$	$\checkmark$	$\checkmark$	$\checkmark$
Bed skirt option	$\checkmark$	$\checkmark$	$\checkmark$	$\checkmark$
POCKET 7 ZONES base option	$\checkmark$	$\checkmark$	$\checkmark$	$\checkmark$
BONNELL base option	$\checkmark$	$\checkmark$	$\checkmark$	$\checkmark$
EASE base option	$\checkmark$	$\checkmark$	$\checkmark$	$\checkmark$
STORAGE base option	$\checkmark$	$\checkmark$	$\checkmark$	$\checkmark$
EXTRA BED base option	$\checkmark$	-	-	-
RELAX SYSTEM SUPPORT base option	Available only in dimension (W) 80 & 90 x (L) 200	-	Available only with bed dimension 160x200 cm "adapts to the base 2 pcs in dimension (W) 80 X (L) 200 cm"	Available only with bed dimension 180x200 cm "adapts to the base 2 pcs in dimension (W) 90 X (L) 200 cm"
RELAX SYSTEM SUPPORT PLUS base option	Available only in dimension (W) 80 & 90 x (L) 200	-	Available only with bed dimension 160x200 cm "adapts to the base 2 pcs in dimension (W) 80 X (L) 200 cm"	Available only with bed dimension 180x200 cm "adapts to the base 2 pcs in dimension (W) 90 X (L) 200 cm"

#### $\leq$

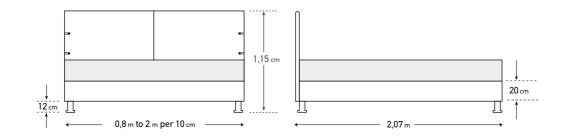
Notes:

\* Beds with POCKET 7 ZONES BASE, BONNELL BASE & EASE BASE bases can adjust to A & B category bed legs. (page 242)

\* Beds with a STORAGE BASE can adjust category C bed legs and headboard heights can be modified. (page 243)

\* Beds with EXTRA BED BASE do not have legs and only a bed skirt can be adjusted - open pleat. (page 244)





The dimensions are indicative of a bed that can accommodate a 160 × 200 mattress up to 25 cm height.
 Dimension deviation +/- 3 cm







#### ALINA

Produced in all desired dimensions.



#### **#alinacolor**







### #alinaopti@ns

MATTRESS DIMENSIONS (W x L)	80-90-100 cm x 200 cm	110-120-130 cm x 200 cm	140-150-160-170 cm x 200 cm	180-190-200 cm x 200 cm
Detachable headboard fabric	Only with pillow	Only with pillow	Only with pillows	Only with pillows
Detachable base fabric	$\checkmark$	$\checkmark$	$\checkmark$	$\checkmark$
Fabric or leather option	$\checkmark$	$\checkmark$	$\checkmark$	$\checkmark$
Leg option	$\checkmark$	$\checkmark$	$\checkmark$	$\checkmark$
Bed skirt option	$\checkmark$	$\checkmark$	$\checkmark$	$\checkmark$
POCKET 7 ZONES base option	$\checkmark$	$\checkmark$	$\checkmark$	$\checkmark$
BONNELL base option	$\checkmark$	$\checkmark$	$\checkmark$	$\checkmark$
EASE base option	$\checkmark$	$\checkmark$	$\checkmark$	$\checkmark$
STORAGE base option	$\checkmark$	$\checkmark$	$\checkmark$	$\checkmark$
EXTRA BED base option	$\checkmark$	-	-	-
RELAX SYSTEM SUPPORT base option	Available only in dimension (W) 80 & 90 x (L) 200	-	Available only with bed dimension 160x200 cm "adapts to the base 2 pcs in dimension (W) 80 X (L) 200 cm"	Available only with bed dimension 180x200 cm "adapts to the base 2 pcs in dimension (W) 90 X (L) 200 cm"
RELAX SYSTEM SUPPORT PLUS base option	Available only in dimension (W) 80 & 90 x (L) 200	-	Available only with bed dimension 160x200 cm "adapts to the base 2 pcs in dimension (W) 80 X (L) 200 cm"	Available only with bed dimension 180x200 cm "adapts to the base 2 pcs in dimension (W) 90 X (L) 200 cm"

#### 3

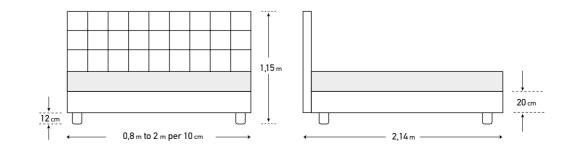
Notes:

\* Beds with POCKET 7 ZONES BASE, BONNELL BASE & EASE BASE bases can adjust to A & B category bed legs. (page 242)

\* Beds with a STORAGE BASE can adjust category C bed legs and headboard heights can be modified. (page 243)


\* Beds with EXTRA BED BASE do not have legs and only a bed skirt can be adjusted - open pleat. (page 244)





The dimensions are indicative of a bed that can accommodate a 160 × 200 mattress up to 25 cm height.
 Dimension deviation +/- 3 cm



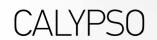






Produced in all desired dimensions.

### #calypsocolor



Produced in a wide variety of fabrics and colours.





# calypsosing

### #calypsooptions

MATTRESS DIMENSIONS (W x L)	80-90-100 cm x 200 cm	110-120-130 cm x 200 cm	140-150-160-170 cm x 200 cm	180-190-200 cm x 200 cm
Detachable headboard fabric	-	-	-	-
Detachable base fabric	$\checkmark$	$\checkmark$	$\checkmark$	$\checkmark$
Fabric or leather option	$\checkmark$	$\checkmark$	$\checkmark$	$\checkmark$
Leg option	$\checkmark$	$\checkmark$	$\checkmark$	$\checkmark$
Bed skirt option	$\checkmark$	$\checkmark$	$\checkmark$	$\checkmark$
POCKET 7 ZONES base option	$\checkmark$	$\checkmark$	$\checkmark$	$\checkmark$
BONNELL base option	$\checkmark$	$\checkmark$	$\checkmark$	$\checkmark$
EASE base option	$\checkmark$	$\checkmark$	$\checkmark$	$\checkmark$
STORAGE base option	$\checkmark$	$\checkmark$	$\checkmark$	$\checkmark$
EXTRA BED base option	$\checkmark$	-	-	-
RELAX SYSTEM SUPPORT base option	Available only in dimension (W) 80 & 90 x (L) 200	-	Available only with bed dimension 160x200 cm "adapts to the base 2 pcs in dimension (W) 80 X (L) 200 cm"	Available only with bed dimension 180x200 cm "adapts to the base 2 pcs in dimension (W) 90 X (L) 200 cm"
RELAX SYSTEM SUPPORT PLUS base option	Available only in dimension (W) 80 & 90 x (L) 200	-	Available only with bed dimension 160x200 cm "adapts to the base 2 pcs in dimension (W) 80 X (L) 200 cm"	Available only with bed dimension 180x200 cm "adapts to the base 2 pcs in dimension (W) 90 X (L) 200 cm"


#### $\leq$

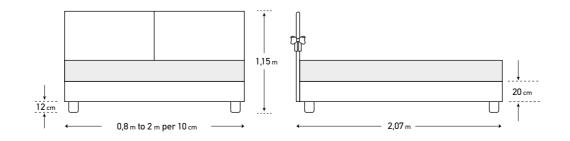
Notes:

\* Beds with POCKET 7 ZONES BASE, BONNELL BASE & EASE BASE bases can adjust to A & B category bed legs. (page 242)

\* Beds with a STORAGE BASE can adjust category C bed legs and headboard heights can be modified. (page 243)

\* Beds with EXTRA BED BASE do not have legs and only a bed skirt can be adjusted - open pleat. (page 244)





The dimensions are indicative of a bed that can accommodate a 160 × 200 mattress up to 25 cm height.
 Dimension deviation +/- 3 cm











#### **#nefelicolor**





## #nefelisingle





THAN

### #nefelioptions

MATTRESS DIMENSIONS (W x L)	80-90-100 cm x 200 cm	110-120-130 cm x 200 cm	140-150-160-170 cm x 200 cm	180-190-200 cm x 200 cm
Detachable headboard fabric	Only with pillow	Only with pillow	Only with pillows	Only with pillows
Detachable base fabric	$\checkmark$	$\checkmark$	$\checkmark$	$\checkmark$
Fabric or leather option	$\checkmark$	$\checkmark$	$\checkmark$	$\checkmark$
Leg option	$\checkmark$	$\checkmark$	$\checkmark$	$\checkmark$
Bed skirt option	$\checkmark$	$\checkmark$	$\checkmark$	$\checkmark$
POCKET 7 ZONES base option	$\checkmark$	$\checkmark$	$\checkmark$	$\checkmark$
BONNELL base option	$\checkmark$	$\checkmark$	$\checkmark$	$\checkmark$
EASE base option	$\checkmark$	$\checkmark$	$\checkmark$	$\checkmark$
STORAGE base option	$\checkmark$	$\checkmark$	$\checkmark$	$\checkmark$
EXTRA BED base option	$\checkmark$	-	-	-
RELAX SYSTEM SUPPORT base option	Available only in dimension (W) 80 & 90 x (L) 200	-	Available only with bed dimension 160x200 cm "adapts to the base 2 pcs in dimension (W) 80 X (L) 200 cm"	Available only with bed dimension 180x200 cm "adapts to the base 2 pcs in dimension (W) 90 X (L) 200 cm"
RELAX SYSTEM SUPPORT PLUS base option	Available only in dimension (W) 80 & 90 x (L) 200	-	Available only with bed dimension 160x200 cm "adapts to the base 2 pcs in dimension (W) 80 X (L) 200 cm"	Available only with bed dimension 180x200 cm "adapts to the base 2 pcs in dimension (W) 90 X (L) 200 cm"

#### 3

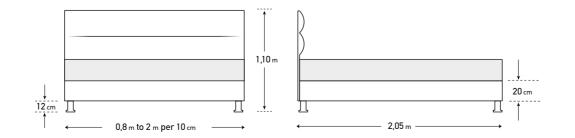
Notes:

\* Beds with POCKET 7 ZONES BASE, BONNELL BASE & EASE BASE bases can adjust to A & B category bed legs. (page 242)

\* Beds with a STORAGE BASE can adjust category C bed legs and headboard heights can be modified. (page 243)

\* Beds with EXTRA BED BASE do not have legs and only a bed skirt can be adjusted - open pleat. (page 244)





The dimensions are indicative of a bed that can accommodate a 160 × 200 mattress up to 25 cm height.
 Dimension deviation +/- 3 cm









Produced in all desired dimensions.



#### **#alkistiscolor**



Produced in a wide variety of fabrics and colours.





### #alkistissingle



### #alkistisoptions

MATTRESS DIMENSIONS (W x L)	80-90-100 cm x 200 cm	110-120-130 cm x 200 cm	140-150-160-170 cm x 200 cm	180-190-200 cm x 200 cm
Detachable headboard fabric	-	-	-	-
Detachable base fabric	$\checkmark$	$\checkmark$	$\checkmark$	$\checkmark$
Fabric or leather option	$\checkmark$	$\checkmark$	$\checkmark$	$\checkmark$
Leg option	$\checkmark$	$\checkmark$	$\checkmark$	$\checkmark$
Bed skirt option	$\checkmark$	$\checkmark$	$\checkmark$	$\checkmark$
POCKET 7 ZONES base option	$\checkmark$	$\checkmark$	$\checkmark$	$\checkmark$
BONNELL base option	$\checkmark$	$\checkmark$	$\checkmark$	$\checkmark$
EASE base option	$\checkmark$	$\checkmark$	$\checkmark$	$\checkmark$
STORAGE base option	$\checkmark$	$\checkmark$	$\checkmark$	$\checkmark$
EXTRA BED base option	$\checkmark$	-	-	-
RELAX SYSTEM SUPPORT base option	-	-	-	-
RELAX SYSTEM SUPPORT PLUS base option	-	-	-	-



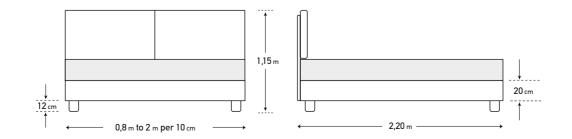
#### Notes:

\* Beds with POCKET 7 ZONES BASE, BONNELL BASE & EASE BASE bases can adjust to A & B category bed legs. (page 242)

\* Beds with a STORAGE BASE can adjust category C bed legs and headboard heights can be modified. (page 243)

\* Beds with EXTRA BED BASE do not have legs and only a bed skirt can be adjusted – open pleat. (page 244)





The dimensions are indicative of a bed that can accommodate a 160 × 200 mattress up to 25 cm height.
 Dimension deviation +/- 3 cm



# #erofili







Produced in all desired dimensions.



#### **#erofilicolor**



Produced in a wide variety of fabrics and colours.







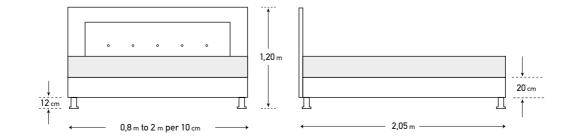
# #erofiliopti@ns

MATTRESS DIMENSIONS (W×L)	80-90-100 cm x 200 cm	110-120-130 cm x 200 cm	140-150-160-170 cm x 200 cm	180-190-200 cm x 200 cm
Detachable headboard fabric	Only with pillow	Only with pillow	Only with pillows	Only with pillows
Detachable base fabric	$\checkmark$	$\checkmark$	$\checkmark$	$\checkmark$
Fabric or leather option	$\checkmark$	$\checkmark$	$\checkmark$	$\checkmark$
Leg option	$\checkmark$	$\checkmark$	$\checkmark$	$\checkmark$
Bed skirt option	$\checkmark$	$\checkmark$	$\checkmark$	$\checkmark$
POCKET 7 ZONES base option	$\checkmark$	$\checkmark$	$\checkmark$	$\checkmark$
BONNELL base option	$\checkmark$	$\checkmark$	$\checkmark$	$\checkmark$
EASE base option	$\checkmark$	$\checkmark$	$\checkmark$	$\checkmark$
STORAGE base option	-	-	-	-
EXTRA BED base option	-	-	-	-
RELAX SYSTEM SUPPORT base option	-	-	-	-
RELAX SYSTEM SUPPORT PLUS base option	-	-	-	-



#### Notes:

\* Beds with POCKET 7 ZONES BASE, BONNELL BASE & EASE BASE bases can adjust to A & B category bed legs. (page 242)



The dimensions are indicative of a bed that can accommodate a 160 × 200 mattress up to 25 cm height.
 Dimension deviation +/- 3 cm











Produced in all desired dimensions.

#### **#electracolor**





### #electrasingle



### #electraoptions

MATTRESS DIMENSIONS (W x L)	80-90-100 cm x 200 cm	110-120-130 cm x 200 cm	140-150-160-170 cm x 200 cm	180-190-200 cm x 200 cm
Detachable headboard fabric	-	-	-	-
Detachable base fabric	$\checkmark$	$\checkmark$	$\checkmark$	$\checkmark$
Fabric or leather option	$\checkmark$	$\checkmark$	$\checkmark$	$\checkmark$
Leg option	$\checkmark$	$\checkmark$	$\checkmark$	$\checkmark$
Bed skirt option	$\checkmark$	$\checkmark$	$\checkmark$	$\checkmark$
POCKET 7 ZONES base option	$\checkmark$	$\checkmark$	$\checkmark$	$\checkmark$
BONNELL base option	$\checkmark$	$\checkmark$	$\checkmark$	$\checkmark$
EASE base option	$\checkmark$	$\checkmark$	$\checkmark$	$\checkmark$
STORAGE base option	$\checkmark$	$\checkmark$	$\checkmark$	$\checkmark$
EXTRA BED base option	$\checkmark$	-	-	-
RELAX SYSTEM SUPPORT base option	Available only in dimension (W) 80 & 90 x (L) 200	-	Available only with bed dimension 160x200 cm "adapts to the base 2 pcs in dimension (W) 80 X (L) 200 cm"	Available only with bed dimension 180x200 cm "adapts to the base 2 pcs in dimension (W) 90 X (L) 200 cm"
RELAX SYSTEM SUPPORT PLUS base option	Available only in dimension (W) 80 & 90 x (L) 200	-	Available only with bed dimension 160x200 cm "adapts to the base 2 pcs in dimension (W) 80 X (L) 200 cm"	Available only with bed dimension 180x200 cm "adapts to the base 2 pcs in dimension (W) 90 X (L) 200 cm"

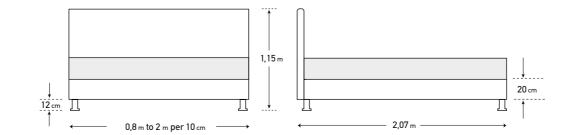
#### Notes:

\* Beds with POCKET 7 ZONES BASE, BONNELL BASE & EASE BASE bases can adjust to A & B category bed legs. (page 242)

\* Beds with a STORAGE BASE can adjust category C bed legs and headboard heights can be modified. (page 243)

\* Beds with EXTRA BED BASE do not have legs and only a bed skirt can be adjusted - open pleat. (page 244)





The dimensions are indicative of a bed that can accommodate a 160 × 200 mattress up to 25 cm height.
 Dimension deviation +/- 3 cm









Produced in all desired dimensions.



#### #hermescolor





## #hermessingle

TAST IS STATIST

ABCDEF Ghijklm Noporst

#### #hermesoptions

MATTRESS DIMENSIONS (W×L)	80-90-100 cm x 200 cm	110-120-130 cm x 200 cm	140-150-160-170 cm x 200 cm	180-190-200 cm x 200 cm
Detachable headboard fabric	-	-	-	-
Detachable base fabric	$\checkmark$	$\checkmark$	$\checkmark$	$\checkmark$
Fabric or leather option	$\checkmark$	$\checkmark$	$\checkmark$	$\checkmark$
Leg option	$\checkmark$	$\checkmark$	$\checkmark$	$\checkmark$
Bed skirt option	$\checkmark$	$\checkmark$	$\checkmark$	$\checkmark$
POCKET 7 ZONES base option	$\checkmark$	$\checkmark$	$\checkmark$	$\checkmark$
BONNELL base option	$\checkmark$	$\checkmark$	$\checkmark$	$\checkmark$
EASE base option	$\checkmark$	$\checkmark$	$\checkmark$	$\checkmark$
STORAGE base option	$\checkmark$	$\checkmark$	$\checkmark$	$\checkmark$
EXTRA BED base option	$\checkmark$	-	-	-
RELAX SYSTEM SUPPORT base option	Available only in dimension (W) 80 & 90 x (L) 200	-	Available only with bed dimension 160x200 cm "adapts to the base 2 pcs in dimension (W) 80 X (L) 200 cm"	Available only with bed dimension 180x200 cm "adapts to the base 2 pcs in dimension (W) 90 X (L) 200 cm"
RELAX SYSTEM SUPPORT PLUS base option	Available only in dimension (W) 80 & 90 x (L) 200	-	Available only with bed dimension 160x200 cm "adapts to the base 2 pcs in dimension (W) 80 X (L) 200 cm"	Available only with bed dimension 180x200 cm "adapts to the base 2 pcs in dimension (W) 90 X (L) 200 cm"

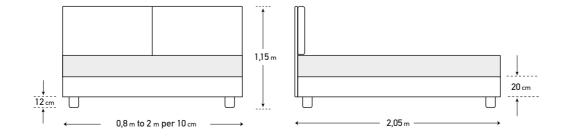
#### Notes:

\* Beds with POCKET 7 ZONES BASE, BONNELL BASE & EASE BASE bases can adjust to A & B category bed legs. (page 242)

\* Beds with a STORAGE BASE can adjust category C bed legs and headboard heights can be modified. (page 243)

\* Beds with EXTRA BED BASE do not have legs and only a bed skirt can be adjusted - open pleat. (page 244)

# HEPHAESTUS




The dimensions are indicative of a bed that can accommodate a 160×200 mattress up to 25 cm height.
 Dimension deviation +/- 3 cm



### #hephaestus









Produced in all desired dimensions.



### #hephaestuscolor



Produced in a wide variety of fabrics and colours.





## #hephaestussingle

T

Galimm

### #hephaestusoptions

MATTRESS DIMENSIONS (W×L)	80-90-100 cm x 200 cm	110-120-130 cm x 200 cm	140-150-160-170 cm x 200 cm	180-190-200 cm x 200 cm
Detachable headboard fabric	Only with pillow	Only with pillow	Only with pillows	Only with pillows
Detachable base fabric	$\checkmark$	$\checkmark$	$\checkmark$	$\checkmark$
Fabric or leather option	$\checkmark$	$\checkmark$	$\checkmark$	$\checkmark$
Leg option	$\checkmark$	$\checkmark$	$\checkmark$	$\checkmark$
Bed skirt option	$\checkmark$	$\checkmark$	$\checkmark$	$\checkmark$
POCKET 7 ZONES base option	$\checkmark$	$\checkmark$	$\checkmark$	$\checkmark$
BONNELL base option	$\checkmark$	$\checkmark$	$\checkmark$	$\checkmark$
EASE base option	$\checkmark$	$\checkmark$	$\checkmark$	$\checkmark$
STORAGE base option	$\checkmark$	$\checkmark$	$\checkmark$	$\checkmark$
EXTRA BED base option	$\checkmark$	-	-	-
RELAX SYSTEM SUPPORT base option	-	-	_	-
RELAX SYSTEM SUPPORT PLUS base option	-	-	-	-



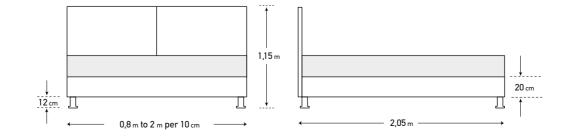
#### Notes:

\* Beds with POCKET 7 ZONES BASE, BONNELL BASE & EASE BASE bases can adjust to A & B category bed legs. (page 242)

\* Beds with a STORAGE BASE can adjust category C bed legs and headboard heights can be modified. (page 243)

\* Beds with EXTRA BED BASE do not have legs and only a bed skirt can be adjusted - open pleat. (page 244)

# PHAEDON



The dimensions are indicative of a bed that can accommodate a 160 × 200 mattress up to 25 cm height.
 Dimension deviation +/- 3 cm













#### #phaedoncolor







#### #phaedonopti@ns

MATTRESS DIMENSIONS (W×L)	80-90-100 cm x 200 cm	110-120-130 cm x 200 cm	140-150-160-170 cm x 200 cm	180-190-200 cm x 200 cm
Detachable headboard fabric	-	-	-	-
Detachable base fabric	$\checkmark$	$\checkmark$	$\checkmark$	$\checkmark$
Fabric or leather option	$\checkmark$	$\checkmark$	$\checkmark$	$\checkmark$
Leg option	$\checkmark$	$\checkmark$	$\checkmark$	$\checkmark$
Bed skirt option	$\checkmark$	$\checkmark$	$\checkmark$	$\checkmark$
POCKET 7 ZONES base option	$\checkmark$	$\checkmark$	$\checkmark$	$\checkmark$
BONNELL base option	$\checkmark$	$\checkmark$	$\checkmark$	$\checkmark$
EASE base option	$\checkmark$	$\checkmark$	$\checkmark$	$\checkmark$
STORAGE base option	$\checkmark$	$\checkmark$	$\checkmark$	$\checkmark$
EXTRA BED base option	$\checkmark$	-	-	-
RELAX SYSTEM SUPPORT base option	Available only in dimension (W) 80 & 90 x (L) 200	-	Available only with bed dimension 160x200 cm "adapts to the base 2 pcs in dimension (W) 80 X (L) 200 cm"	Available only with bed dimension 180x200 cm "adapts to the base 2 pcs in dimension (W) 90 X (L) 200 cm"
RELAX SYSTEM SUPPORT PLUS base option	Available only in dimension (W) 80 & 90 x (L) 200	-	Available only with bed dimension 160x200 cm "adapts to the base 2 pcs in dimension (W) 80 X (L) 200 cm"	Available only with bed dimension 180x200 cm "adapts to the base 2 pcs in dimension (W) 90 X (L) 200 cm"

#### <u>Notes:</u>

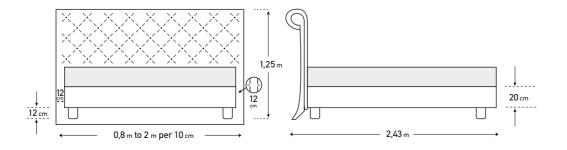
\* Beds with POCKET 7 ZONES BASE, BONNELL BASE & EASE BASE bases can adjust to A & B category bed legs. (page 242)

\* Beds with a STORAGE BASE can adjust category C bed legs and headboard heights can be modified. (page 243)

\* Beds with EXTRA BED BASE do not have legs and only a bed skirt can be adjusted - open pleat. (page 244)

\* Dimension deviation +/- 3 cm

# ATHE NA



The dimensions are indicative of a bed that can accommodate a 160×200 mattress up to 25 cm height.
 Dimension deviation +/- 3 cm











#### **#athenacolor**



Produced in a wide variety of fabrics and colours.





## #athenasingle

### #athenaoptions

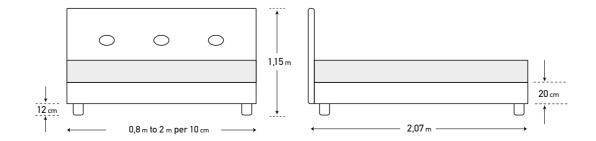
MATTRESS DIMENSIONS (W×L)	80-90-100 cm x 200 cm	110-120-130 cm x 200 cm	140-150-160-170 cm x 200 cm	180-190-200 cm x 200 cm
Detachable headboard fabric	-	-	-	-
Detachable base fabric	$\checkmark$	$\checkmark$	$\checkmark$	$\checkmark$
Fabric or leather option	$\checkmark$	$\checkmark$	$\checkmark$	$\checkmark$
Leg option	$\checkmark$	$\checkmark$	$\checkmark$	$\checkmark$
Bed skirt option	Only available with simple bed skirt			
POCKET 7 ZONES base option	-	-	-	-
BONNELL base option	-	-	-	-
EASE base option	-	-	-	-
STORAGE base option	-	-	-	-
EXTRA BED base option	-	-	-	-
RELAX SYSTEM SUPPORT base option	-	-	-	-
RELAX SYSTEM SUPPORT PLUS base option	-	-	-	-



#### Notes:

\*The dimensions are indicative of a bed that can accommodate a 160 x 200 cm mattress up to 25 cm height. Bed base can adjust to A & B category bed legs. (page 242)

## 



The dimensions are indicative of a bed that can accommodate a 160×200 mattress up to 25 cm height.
 Dimension deviation +/- 3 cm




#### #nisos

 $\bigcirc$ 

anter a

NEW URBAN HOUSING O



#### NISOS



#### #nisoscolor







### #nisosopti@ns

MATTRESS DIMENSIONS (WxL)	80-90-100 cm x 200 cm	110-120-130 cm x 200 cm	140-150-160-170 cm x 200 cm	180-190-200 cm x 200 cm
Detachable headboard fabric	-	-	-	-
Detachable base fabric	$\checkmark$	$\checkmark$	$\checkmark$	$\checkmark$
Fabric or leather option	$\checkmark$	$\checkmark$	$\checkmark$	$\checkmark$
Leg option	$\checkmark$	$\checkmark$	$\checkmark$	$\checkmark$
Bed skirt option	$\checkmark$	$\checkmark$	$\checkmark$	$\checkmark$
POCKET 7 ZONES base option	$\checkmark$	$\checkmark$	$\checkmark$	$\checkmark$
BONNELL base option	$\checkmark$	$\checkmark$	$\checkmark$	$\checkmark$
EASE base option	$\checkmark$	$\checkmark$	$\checkmark$	$\checkmark$
STORAGE base option	$\checkmark$	$\checkmark$	$\checkmark$	$\checkmark$
EXTRA BED base option	$\checkmark$	-	-	-
RELAX SYSTEM SUPPORT base option	Available only in dimension (W) 80 & 90 x (L) 200	-	Available only with bed dimension 160x200 cm "adapts to the base 2 pcs in dimension (W) 80 X (L) 200 cm"	Available only with bed dimension 180x200 cm "adapts to the base 2 pcs in dimension (W) 90 X (L) 200 cm"
RELAX SYSTEM SUPPORT PLUS base option	Available only in dimension (W) 80 & 90 x (L) 200	-	Available only with bed dimension 160x200 cm "adapts to the base 2 pcs in dimension (W) 80 X (L) 200 cm"	Available only with bed dimension 180x200 cm "adapts to the base 2 pcs in dimension (W) 90 X (L) 200 cm"

#### Notes:

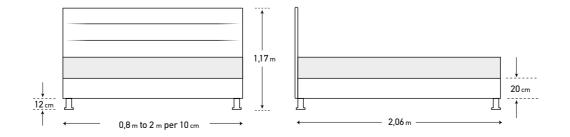
\* Beds with POCKET 7 ZONES BASE, BONNELL BASE & EASE BASE bases can adjust to A & B category bed legs. (page 242)

\* Beds with a STORAGE BASE can adjust category C bed legs and headboard heights can be modified. (page 243)

\* Beds with EXTRA BED BASE do not have legs and only a bed skirt can be adjusted - open pleat. (page 244)

\* Dimension deviation +/- 3 cm

## ANTIGONE



The dimensions are indicative of a bed that can accommodate a 160 × 200 mattress up to 25 cm height.
 Dimension deviation +/- 3 cm



## #antigone











0)\_

### **#antigonecolor**



Produced in a wide variety of fabrics and colours.







#### #antigoneoptions

MATTRESS DIMENSIONS (W x L)	80-90-100 cm x 200 cm	110-120-130 cm x 200 cm	140-150-160-170 cm x 200 cm	180-190-200 cm x 200 cm
Detachable headboard fabric	-	-	-	-
Detachable base fabric	$\checkmark$	$\checkmark$	$\checkmark$	$\checkmark$
Fabric or leather option	$\checkmark$	$\checkmark$	$\checkmark$	$\checkmark$
Leg option	$\checkmark$	$\checkmark$	$\checkmark$	$\checkmark$
Bed skirt option	$\checkmark$	$\checkmark$	$\checkmark$	$\checkmark$
POCKET 7 ZONES base option	$\checkmark$	$\checkmark$	$\checkmark$	$\checkmark$
BONNELL base option	$\checkmark$	$\checkmark$	$\checkmark$	$\checkmark$
EASE base option	$\checkmark$	$\checkmark$	$\checkmark$	$\checkmark$
STORAGE base option	$\checkmark$	$\checkmark$	$\checkmark$	$\checkmark$
EXTRA BED base option	$\checkmark$	-	-	-
RELAX SYSTEM SUPPORT base option	Available only in dimension (W) 80 & 90 x (L) 200	-	Available only with bed dimension 160x200 cm "adapts to the base 2 pcs in dimension (W) 80 X (L) 200 cm"	Available only with bed dimension 180x200 cm "adapts to the base 2 pcs in dimension (W) 90 X (L) 200 cm"
RELAX SYSTEM SUPPORT PLUS base option	Available only in dimension (W) 80 & 90 x (L) 200	-	Available only with bed dimension 160x200 cm "adapts to the base 2 pcs in dimension (W) 80 X (L) 200 cm"	Available only with bed dimension 180x200 cm "adapts to the base 2 pcs in dimension (W) 90 X (L) 200 cm"

#### Notes:

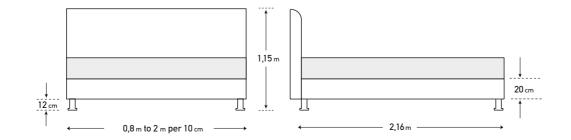
\* Beds with POCKET 7 ZONES BASE, BONNELL BASE & EASE BASE bases can adjust to A & B category bed legs. (page 242)

\* Beds with a STORAGE BASE can adjust category C bed legs and headboard heights can be modified. (page 243)

\* Beds with EXTRA BED BASE do not have legs and only a bed skirt can be adjusted - open pleat. (page 244)

\* Dimension deviation +/- 3 cm

# PARRIS



The dimensions are indicative of a bed that can accommodate a 160 × 200 mattress up to 25 cm height.
 Dimension deviation +/- 3 cm







#### PARIS











## #parisoptions

MATTRESS DIMENSIONS (W x L)	80-90-100 cm x 200 cm	110-120-130 cm x 200 cm	140-150-160-170 cm x 200 cm	180-190-200 cm x 200 cm
Detachable headboard fabric	-	-	-	-
Detachable base fabric	$\checkmark$	$\checkmark$	$\checkmark$	$\checkmark$
Fabric or leather option	$\checkmark$	$\checkmark$	$\checkmark$	$\checkmark$
Leg option	$\checkmark$	$\checkmark$	$\checkmark$	$\checkmark$
Bed skirt option	$\checkmark$	$\checkmark$	$\checkmark$	$\checkmark$
POCKET 7 ZONES base option	$\checkmark$	$\checkmark$	$\checkmark$	$\checkmark$
BONNELL base option	$\checkmark$	$\checkmark$	$\checkmark$	$\checkmark$
EASE base option	$\checkmark$	$\checkmark$	$\checkmark$	$\checkmark$
STORAGE base option	$\checkmark$	$\checkmark$	$\checkmark$	$\checkmark$
EXTRA BED base option	$\checkmark$	-	-	-
RELAX SYSTEM SUPPORT base option	Available only in dimension (W) 80 & 90 x (L) 200	-	Available only with bed dimension 160x200 cm "adapts to the base 2 pcs in dimension (W) 80 X (L) 200 cm"	Available only with bed dimension 180x200 cm "adapts to the base 2 pcs in dimension (W) 90 X (L) 200 cm"
RELAX SYSTEM SUPPORT PLUS base option	Available only in dimension (W) 80 & 90 x (L) 200	-	Available only with bed dimension 160x200 cm "adapts to the base 2 pcs in dimension (W) 80 X (L) 200 cm"	Available only with bed dimension 180x200 cm "adapts to the base 2 pcs in dimension (W) 90 X (L) 200 cm"

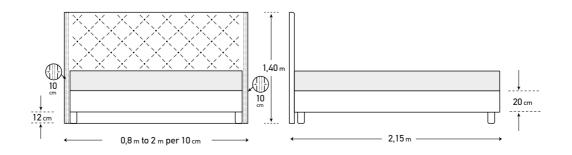
#### <u>Notes:</u>

\* Beds with POCKET 7 ZONES BASE, BONNELL BASE & EASE BASE bases can adjust to A & B category bed legs. (page 242)

\* Beds with a STORAGE BASE can adjust category C bed legs and headboard heights can be modified. (page 243)

\* Beds with EXTRA BED BASE do not have legs and only a bed skirt can be adjusted - open pleat. (page 244)





The dimensions are indicative of a bed that can accommodate a 160×200 mattress up to 25 cm height.
 Dimension deviation +/- 3 cm







## PLATON 0\_\_\_\_

Produced in all desired dimensions.







Produced in a wide variety of fabrics and colours.





# platonsingle

154

## #platonopti@ns

MATTRESS DIMENSIONS (W x L)	80-90-100 cm x 200 cm	110-120-130 cm x 200 cm	140-150-160-170 cm x 200 cm	180-190-200 cm x 200 cm
Detachable headboard fabric	-	-	-	-
Detachable base fabric	$\checkmark$	$\checkmark$	$\checkmark$	$\checkmark$
Fabric or leather option	$\checkmark$	$\checkmark$	$\checkmark$	$\checkmark$
Leg option	$\checkmark$	$\checkmark$	$\checkmark$	$\checkmark$
Bed skirt option	$\checkmark$	$\checkmark$	$\checkmark$	$\checkmark$
POCKET 7 ZONES base option	$\checkmark$	$\checkmark$	$\checkmark$	$\checkmark$
BONNELL base option	$\checkmark$	$\checkmark$	$\checkmark$	$\checkmark$
EASE base option	$\checkmark$	$\checkmark$	$\checkmark$	$\checkmark$
STORAGE base option	$\checkmark$	$\checkmark$	$\checkmark$	$\checkmark$
EXTRA BED base option	-	-	-	-
RELAX SYSTEM SUPPORT base option	Available only in dimension (W) 80 & 90 x (L) 200	-	Available only with bed dimension 160x200 cm "adapts to the base 2 pcs in dimension (W) 80 X (L) 200 cm"	Available only with bed dimension 180x200 cm "adapts to the base 2 pcs in dimension (W) 90 X (L) 200 cm"
RELAX SYSTEM SUPPORT PLUS base option	Available only in dimension (W) 80 & 90 x (L) 200	-	Available only with bed dimension 160x200 cm "adapts to the base 2 pcs in dimension (W) 80 X (L) 200 cm"	Available only with bed dimension 180x200 cm "adapts to the base 2 pcs in dimension (W) 90 X (L) 200 cm"

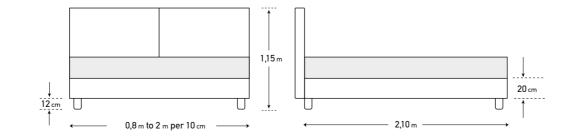
### 3

Notes:

\* Beds with POCKET 7 ZONES BASE, BONNELL BASE & EASE BASE bases can adjust to A & B category bed legs. (page 242)

\* Beds with a STORAGE BASE can adjust category C bed legs and headboard heights can be modified. (page 243)

# 



The dimensions are indicative of a bed that can accommodate a 160×200 mattress up to 25 cm height.
 Dimension deviation +/- 3 cm







IASON

Produced in all desired dimensions.









# #iasonsingle

## #iasonoptions

MATTRESS DIMENSIONS (W×L)	80-90-100 cm x 200 cm	110-120-130 cm x 200 cm	140-150-160-170 cm x 200 cm	180-190-200 cm x 200 cm
Detachable headboard fabric	-	-	-	-
Detachable base fabric	$\checkmark$	$\checkmark$	$\checkmark$	$\checkmark$
Fabric or leather option	$\checkmark$	$\checkmark$	$\checkmark$	$\checkmark$
Leg option	$\checkmark$	$\checkmark$	$\checkmark$	$\checkmark$
Bed skirt option	$\checkmark$	$\checkmark$	$\checkmark$	$\checkmark$
POCKET 7 ZONES base option	$\checkmark$	$\checkmark$	$\checkmark$	$\checkmark$
BONNELL base option	$\checkmark$	$\checkmark$	$\checkmark$	$\checkmark$
EASE base option	$\checkmark$	$\checkmark$	$\checkmark$	$\checkmark$
STORAGE base option	$\checkmark$	$\checkmark$	$\checkmark$	$\checkmark$
EXTRA BED base option	$\checkmark$	-	-	-
RELAX SYSTEM SUPPORT base option	Available only in dimension (W) 80 & 90 x (L) 200	-	Available only with bed dimension 160x200 cm "adapts to the base 2 pcs in dimension (W) 80 X (L) 200 cm"	Available only with bed dimension 180x200 cm "adapts to the base 2 pcs in dimension (W) 90 X (L) 200 cm"
RELAX SYSTEM SUPPORT PLUS base option	Available only in dimension (W) 80 & 90 x (L) 200	-	Available only with bed dimension 160x200 cm "adapts to the base 2 pcs in dimension (W) 80 X (L) 200 cm"	Available only with bed dimension 180x200 cm "adapts to the base 2 pcs in dimension (W) 90 X (L) 200 cm"

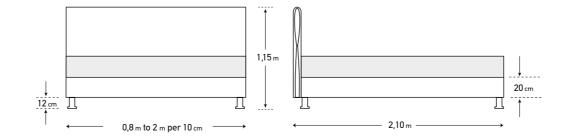
#### Notes:

\* Beds with POCKET 7 ZONES BASE, BONNELL BASE & EASE BASE bases can adjust to A & B category bed legs. (page 242)

\* Beds with a STORAGE BASE can adjust category C bed legs and headboard heights can be modified. (page 243)

\* Beds with EXTRA BED BASE do not have legs and only a bed skirt can be adjusted - open pleat. (page 244)

# ARIADNE



The dimensions are indicative of a bed that can accommodate a 160×200 mattress up to 25 cm height.
 Dimension deviation +/- 3 cm







## ARIADNE

Produced in all desired dimensions.



## **#ariadnecolor**



Produced in a wide variety of fabrics and colours.





## #ariadnesingle

## #ariadneoptions

MATTRESS DIMENSIONS (W×L)	80-90-100 cm x 200 cm	110-120-130 cm x 200 cm	140-150-160-170 cm x 200 cm	180-190-200 cm x 200 cm
Detachable headboard fabric	-	-	-	-
Detachable base fabric	$\checkmark$	$\checkmark$	$\checkmark$	$\checkmark$
Fabric or leather option	$\checkmark$	$\checkmark$	$\checkmark$	$\checkmark$
Leg option	$\checkmark$	$\checkmark$	$\checkmark$	$\checkmark$
Bed skirt option	$\checkmark$	$\checkmark$	$\checkmark$	$\checkmark$
POCKET 7 ZONES base option	$\checkmark$	$\checkmark$	$\checkmark$	$\checkmark$
BONNELL base option	$\checkmark$	$\checkmark$	$\checkmark$	$\checkmark$
EASE base option	$\checkmark$	$\checkmark$	$\checkmark$	$\checkmark$
STORAGE base option	$\checkmark$	$\checkmark$	$\checkmark$	$\checkmark$
EXTRA BED base option	$\checkmark$	-	-	-
RELAX SYSTEM SUPPORT base option	Available only in dimension (W) 80 & 90 x (L) 200	-	Available only with bed dimension 160x200 cm "adapts to the base 2 pcs in dimension (W) 80 X (L) 200 cm"	Available only with bed dimension 180x200 cm "adapts to the base 2 pcs in dimension (W) 90 X (L) 200 cm"
RELAX SYSTEM SUPPORT PLUS base option	Available only in dimension (W) 80 & 90 x (L) 200	-	Available only with bed dimension 160x200 cm "adapts to the base 2 pcs in dimension (W) 80 X (L) 200 cm"	Available only with bed dimension 180x200 cm "adapts to the base 2 pcs in dimension (W) 90 X (L) 200 cm"

### 3

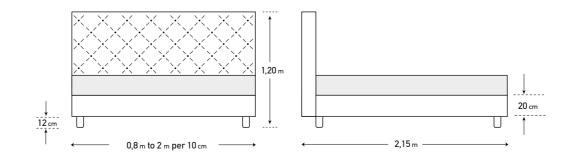
Notes:

\* Beds with POCKET 7 ZONES BASE, BONNELL BASE & EASE BASE bases can adjust to A & B category bed legs. (page 242)

\* Beds with a STORAGE BASE can adjust category C bed legs and headboard heights can be modified. (page 243)

\* Beds with EXTRA BED BASE do not have legs and only a bed skirt can be adjusted - open pleat. (page 244)

# 



The dimensions are indicative of a bed that can accommodate a 160×200 mattress up to 25 cm height.
 Dimension deviation +/- 3 cm









0.

## **#iokasticolor**







## #iokastiopti@ns

MATTRESS DIMENSIONS (W x L)	80-90-100 cm x 200 cm	110-120-130 cm x 200 cm	140-150-160-170 cm x 200 cm	180-190-200 cm x 200 cm
Detachable headboard fabric	-	-	-	-
Detachable base fabric	$\checkmark$	$\checkmark$	$\checkmark$	$\checkmark$
Fabric or leather option	$\checkmark$	$\checkmark$	$\checkmark$	$\checkmark$
Leg option	$\checkmark$	$\checkmark$	$\checkmark$	$\checkmark$
Bed skirt option	$\checkmark$	$\checkmark$	$\checkmark$	$\checkmark$
POCKET 7 ZONES base option	$\checkmark$	$\checkmark$	$\checkmark$	$\checkmark$
BONNELL base option	$\checkmark$	$\checkmark$	$\checkmark$	$\checkmark$
EASE base option	$\checkmark$	$\checkmark$	$\checkmark$	$\checkmark$
STORAGE base option	$\checkmark$	$\checkmark$	$\checkmark$	$\checkmark$
EXTRA BED base option	$\checkmark$	-	-	-
RELAX SYSTEM SUPPORT base option	Available only in dimension (W) 80 & 90 x (L) 200	-	Available only with bed dimension 160x200 cm "adapts to the base 2 pcs in dimension (W) 80 X (L) 200 cm"	Available only with bed dimension 180x200 cm "adapts to the base 2 pcs in dimension (W) 90 X (L) 200 cm"
RELAX SYSTEM SUPPORT PLUS base option	Available only in dimension (W) 80 & 90 x (L) 200	-	Available only with bed dimension 160x200 cm "adapts to the base 2 pcs in dimension (W) 80 X (L) 200 cm"	Available only with bed dimension 180x200 cm "adapts to the base 2 pcs in dimension (W) 90 X (L) 200 cm"

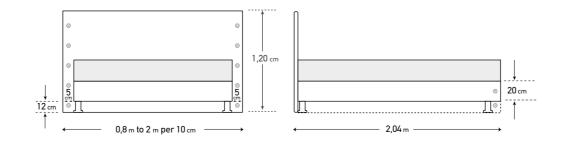
#### Notes:

\* Beds with POCKET 7 ZONES BASE, BONNELL BASE & EASE BASE bases can adjust to A & B category bed legs. (page 242)

\* Beds with a STORAGE BASE can adjust category C bed legs and headboard heights can be modified. (page 243)

\* Beds with EXTRA BED BASE do not have legs and only a bed skirt can be adjusted - open pleat. (page 244)






The dimensions are indicative of a bed that can accommodate a 160 × 200 mattress up to 25 cm height.
 Dimension deviation +/- 3 cm

















Produced in a wide variety of fabrics and colours.







# #gaiaopti@ns

MATTRESS DIMENSIONS (W x L)	80-90-100 cm x 200 cm	110-120-130 cm x 200 cm	140-150-160-170 cm x 200 cm	180-190-200 cm x 200 cm
Detachable headboard fabric	$\checkmark$	$\checkmark$	$\checkmark$	$\checkmark$
Detachable base fabric	$\checkmark$	$\checkmark$	$\checkmark$	$\checkmark$
Fabric or leather option	Available only with fabric	Available only with fabric	Available only with fabric	Available only with fabric
Leg option	$\checkmark$	$\checkmark$	$\checkmark$	$\checkmark$
Bed skirt option	$\checkmark$	$\checkmark$	$\checkmark$	$\checkmark$
POCKET 7 ZONES base option	$\checkmark$	$\checkmark$	$\checkmark$	$\checkmark$
BONNELL base option	$\checkmark$	$\checkmark$	$\checkmark$	$\checkmark$
EASE base option	$\checkmark$	$\checkmark$	$\checkmark$	$\checkmark$
STORAGE base option	$\checkmark$	$\checkmark$	$\checkmark$	$\checkmark$
EXTRA BED base option	$\checkmark$	-	-	-
RELAX SYSTEM SUPPORT base option	Available only in dimension (W) 80 & 90 x (L) 200	-	Available only with bed dimension 160x200 cm "adapts to the base 2 pcs in dimension (W) 80 X (L) 200 cm"	Available only with bed dimension 180x200 cm "adapts to the base 2 pcs in dimension (W) 90 X (L) 200 cm"
RELAX SYSTEM SUPPORT PLUS base option	Available only in dimension (W) 80 & 90 x (L) 200	-	Available only with bed dimension 160x200 cm "adapts to the base 2 pcs in dimension (W) 80 X (L) 200 cm"	Available only with bed dimension 180x200 cm "adapts to the base 2 pcs in dimension (W) 90 X (L) 200 cm"

### 3

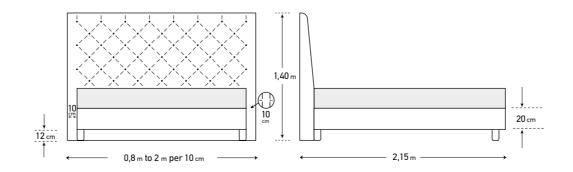
Notes:

\* Beds with POCKET 7 ZONES BASE, BONNELL BASE & EASE BASE bases can adjust to A & B category bed legs. (page 242)

\* Beds with a STORAGE BASE can adjust category C bed legs and headboard heights can be modified. (page 243)

\* Beds with EXTRA BED BASE do not have legs and only a bed skirt can be adjusted - open pleat. (page 244)





The dimensions are indicative of a bed that can accommodate a 160 × 200 mattress up to 25 cm height.
 Dimension deviation +/- 3 cm





8 8













Produced in a wide variety of fabrics and colours.







## #ekaviopti@ns

MATTRESS DIMENSIONS (W×L)	80-90-100 cm x 200 cm	110-120-130 cm x 200 cm	140-150-160-170 cm x 200 cm	180-190-200 cm x 200 cm
Detachable headboard fabric	-	-	-	-
Detachable base fabric	$\checkmark$	$\checkmark$	$\checkmark$	$\checkmark$
Fabric or leather option	$\checkmark$	$\checkmark$	$\checkmark$	$\checkmark$
Leg option	$\checkmark$	$\checkmark$	$\checkmark$	$\checkmark$
Bed skirt option	$\checkmark$	$\checkmark$	$\checkmark$	$\checkmark$
POCKET 7 ZONES base option	$\checkmark$	$\checkmark$	$\checkmark$	$\checkmark$
BONNELL base option	$\checkmark$	$\checkmark$	$\checkmark$	$\checkmark$
EASE base option	$\checkmark$	$\checkmark$	$\checkmark$	$\checkmark$
STORAGE base option	$\checkmark$	$\checkmark$	$\checkmark$	$\checkmark$
EXTRA BED base option	-	-	-	-
RELAX SYSTEM SUPPORT base option	Available only in dimension (W) 80 & 90 x (L) 200	-	Available only with bed dimension 160x200 cm "adapts to the base 2 pcs in dimension (W) 80 X (L) 200 cm"	Available only with bed dimension 180x200 cm "adapts to the base 2 pcs in dimension (W) 90 X (L) 200 cm"
RELAX SYSTEM SUPPORT PLUS base option	Available only in dimension (W) 80 & 90 x (L) 200	-	Available only with bed dimension 160x200 cm "adapts to the base 2 pcs in dimension (W) 80 X (L) 200 cm"	Available only with bed dimension 180x200 cm "adapts to the base 2 pcs in dimension (W) 90 X (L) 200 cm"

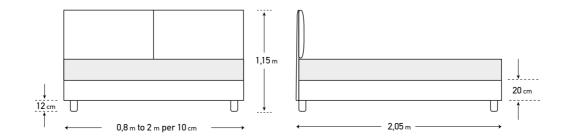
## 3

Notes:

\* Beds with POCKET 7 ZONES BASE, BONNELL BASE & EASE BASE bases can adjust to A & B category bed legs. (page 242)

\* Beds with a STORAGE BASE can adjust category C bed legs and headboard heights can be modified. (page 243)





The dimensions are indicative of a bed that can accommodate a 160 × 200 mattress up to 25 cm height.
 Dimension deviation +/- 3 cm







## IRO











# #irooptions

MATTRESS DIMENSIONS (W×L)	80-90-100 cm x 200 cm	110-120-130 cm x 200 cm	140-150-160-170 cm x 200 cm	180-190-200 cm x 200 cm
Detachable headboard fabric	Only with pillow	Only with pillow	Only with pillows	Only with pillows
Detachable base fabric	$\checkmark$	$\checkmark$	$\checkmark$	$\checkmark$
Fabric or leather option	$\checkmark$	$\checkmark$	$\checkmark$	$\checkmark$
Leg option	$\checkmark$	$\checkmark$	$\checkmark$	$\checkmark$
Bed skirt option	$\checkmark$	$\checkmark$	$\checkmark$	$\checkmark$
POCKET 7 ZONES base option	$\checkmark$	$\checkmark$	$\checkmark$	$\checkmark$
BONNELL base option	$\checkmark$	$\checkmark$	$\checkmark$	$\checkmark$
EASE base option	$\checkmark$	$\checkmark$	$\checkmark$	$\checkmark$
STORAGE base option	$\checkmark$	$\checkmark$	$\checkmark$	$\checkmark$
EXTRA BED base option	$\checkmark$	-	-	-
RELAX SYSTEM SUPPORT base option	Available only in dimension (W) 80 & 90 x (L) 200	-	Available only with bed dimension 160x200 cm "adapts to the base 2 pcs in dimension (W) 80 X (L) 200 cm"	Available only with bed dimension 180x200 cm "adapts to the base 2 pcs in dimension (W) 90 X (L) 200 cm"
RELAX SYSTEM SUPPORT PLUS base option	Available only in dimension (W) 80 & 90 x (L) 200	-	Available only with bed dimension 160x200 cm "adapts to the base 2 pcs in dimension (W) 80 X (L) 200 cm"	Available only with bed dimension 180x200 cm "adapts to the base 2 pcs in dimension (W) 90 X (L) 200 cm"

#### 2

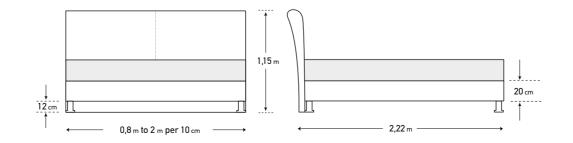
Notes:

\* Beds with POCKET 7 ZONES BASE, BONNELL BASE & EASE BASE bases can adjust to A & B category bed legs. (page 242)

\* Beds with a STORAGE BASE can adjust category C bed legs and headboard heights can be modified. (page 243)

\* Beds with EXTRA BED BASE do not have legs and only a bed skirt can be adjusted - open pleat. (page 244)





The dimensions are indicative of a bed that can accommodate a 160 × 200 mattress up to 25 cm height.
 Dimension deviation +/- 3 cm







## KRITON



## **#kritoncolor**





# #kritonsingle

1

W IN KA

## #kritonopti@ns

MATTRESS DIMENSIONS (W×L)	80-90-100 cm x 200 cm	110-120-130 cm x 200 cm	140-150-160-170 cm x 200 cm	180-190-200 cm x 200 cm
Detachable headboard fabric	-	-	-	-
Detachable base fabric	$\checkmark$	$\checkmark$	$\checkmark$	$\checkmark$
Fabric or leather option	$\checkmark$	$\checkmark$	$\checkmark$	$\checkmark$
Leg option	$\checkmark$	$\checkmark$	$\checkmark$	$\checkmark$
Bed skirt option	$\checkmark$	$\checkmark$	$\checkmark$	$\checkmark$
POCKET 7 ZONES base option	$\checkmark$	$\checkmark$	$\checkmark$	$\checkmark$
BONNELL base option	$\checkmark$	$\checkmark$	$\checkmark$	$\checkmark$
EASE base option	$\checkmark$	$\checkmark$	$\checkmark$	$\checkmark$
STORAGE base option	$\checkmark$	$\checkmark$	$\checkmark$	$\checkmark$
EXTRA BED base option	$\checkmark$	-	-	-
RELAX SYSTEM SUPPORT base option	Available only in dimension (W) 80 & 90 x (L) 200	-	Available only with bed dimension 160x200 cm "adapts to the base 2 pcs in dimension (W) 80 X (L) 200 cm"	Available only with bed dimension 180x200 cm "adapts to the base 2 pcs in dimension (W) 90 X (L) 200 cm"
RELAX SYSTEM SUPPORT PLUS base option	Available only in dimension (W) 80 & 90 x (L) 200	-	Available only with bed dimension 160x200 cm "adapts to the base 2 pcs in dimension (W) 80 X (L) 200 cm"	Available only with bed dimension 180x200 cm "adapts to the base 2 pcs in dimension (W) 90 X (L) 200 cm"

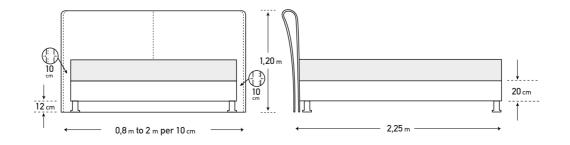
#### <u>Notes:</u>

\* Beds with POCKET 7 ZONES BASE, BONNELL BASE & EASE BASE bases can adjust to A & B category bed legs. (page 242)

\* Beds with a STORAGE BASE can adjust category C bed legs and headboard heights can be modified. (page 243)

\* Beds with EXTRA BED BASE do not have legs and only a bed skirt can be adjusted - open pleat. (page 244)

# ARMONIA



The dimensions are indicative of a bed that can accommodate a 160×200 mattress up to 25 cm height.
 Dimension deviation +/- 3 cm











## #armoniacolor





# #armoniasingle

1

## #armoniaoptions

MATTRESS DIMENSIONS (W×L)	80-90-100 cm x 200 cm	110-120-130 cm x 200 cm	140-150-160-170 cm x 200 cm	180-190-200 cm x 200 cm
Detachable headboard fabric	-	-	-	-
Detachable base fabric	$\checkmark$	$\checkmark$	$\checkmark$	$\checkmark$
Fabric or leather option	$\checkmark$	$\checkmark$	$\checkmark$	$\checkmark$
Leg option	$\checkmark$	$\checkmark$	$\checkmark$	$\checkmark$
Bed skirt option	$\checkmark$	$\checkmark$	$\checkmark$	$\checkmark$
POCKET 7 ZONES base option	$\checkmark$	$\checkmark$	$\checkmark$	$\checkmark$
BONNELL base option	$\checkmark$	$\checkmark$	$\checkmark$	$\checkmark$
EASE base option	$\checkmark$	$\checkmark$	$\checkmark$	$\checkmark$
STORAGE base option	$\checkmark$	$\checkmark$	$\checkmark$	$\checkmark$
EXTRA BED base option	$\checkmark$	-	-	-
RELAX SYSTEM SUPPORT base option	Available only in dimension (W) 80 & 90 x (L) 200	-	Available only with bed dimension 160x200 cm "adapts to the base 2 pcs in dimension (W) 80 X (L) 200 cm"	Available only with bed dimension 180x200 cm "adapts to the base 2 pcs in dimension (W) 90 X (L) 200 cm"
RELAX SYSTEM SUPPORT PLUS base option	Available only in dimension (W) 80 & 90 x (L) 200	-	Available only with bed dimension 160x200 cm "adapts to the base 2 pcs in dimension (W) 80 X (L) 200 cm"	Available only with bed dimension 180x200 cm "adapts to the base 2 pcs in dimension (W) 90 X (L) 200 cm"

#### Notes:

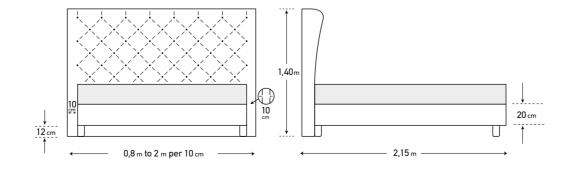
\* Beds with POCKET 7 ZONES BASE, BONNELL BASE & EASE BASE bases can adjust to A & B category bed legs. (page 242)

\* Beds with a STORAGE BASE can adjust category C bed legs and headboard heights can be modified. (page 243)

\* Beds with EXTRA BED BASE do not have legs and only a bed skirt can be adjusted - open pleat. (page 244)

\* Dimension deviation +/- 3 cm





The dimensions are indicative of a bed that can accommodate a 160 × 200 mattress up to 25 cm height.
 Dimension deviation +/- 3 cm



# #ikaros













Produced in a wide variety of fabrics and colours.





# #ikarossingl

Carle State

## #ikarosoptions

MATTRESS DIMENSIONS (W x L)	80-90-100 cm x 200 cm	110-120-130 cm x 200 cm	140-150-160-170 cm x 200 cm	180-190-200 cm x 200 cm
Detachable headboard fabric	-	-	-	-
Detachable base fabric	$\checkmark$	$\checkmark$	$\checkmark$	$\checkmark$
Fabric or leather option	$\checkmark$	$\checkmark$	$\checkmark$	$\checkmark$
Leg option	$\checkmark$	$\checkmark$	$\checkmark$	$\checkmark$
Bed skirt option	$\checkmark$	$\checkmark$	$\checkmark$	$\checkmark$
POCKET 7 ZONES base option	$\checkmark$	$\checkmark$	$\checkmark$	$\checkmark$
BONNELL base option	$\checkmark$	$\checkmark$	$\checkmark$	$\checkmark$
EASE base option	$\checkmark$	$\checkmark$	$\checkmark$	$\checkmark$
STORAGE base option	$\checkmark$	$\checkmark$	$\checkmark$	$\checkmark$
EXTRA BED base option	-	-	-	-
RELAX SYSTEM SUPPORT base option	Available only in dimension (W) 80 & 90 x (L) 200	-	Available only with bed dimension 160x200 cm "adapts to the base 2 pcs in dimension (W) 80 X (L) 200 cm"	Available only with bed dimension 180x200 cm "adapts to the base 2 pcs in dimension (W) 90 X (L) 200 cm"
RELAX SYSTEM SUPPORT PLUS base option	Available only in dimension (W) 80 & 90 x (L) 200	-	Available only with bed dimension 160x200 cm "adapts to the base 2 pcs in dimension (W) 80 X (L) 200 cm"	Available only with bed dimension 180x200 cm "adapts to the base 2 pcs in dimension (W) 90 X (L) 200 cm"

#### 3

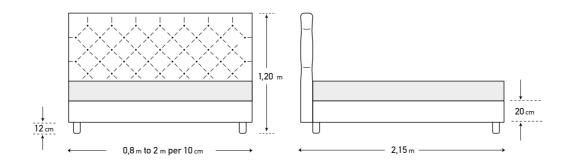
Notes:

\* Beds with POCKET 7 ZONES BASE, BONNELL BASE & EASE BASE bases can adjust to A & B category bed legs. (page 242)

\* Beds with a STORAGE BASE can adjust category C bed legs and headboard heights can be modified. (page 243)

\* Dimension deviation +/- 3 cm





The dimensions are indicative of a bed that can accommodate a 160 × 200 mattress up to 25 cm height.
 Dimension deviation +/- 3 cm









Produced in all desired dimensions.

231

## #leandroscolor





Produced in a wide variety of fabrics and colours.



# #leandrossingle



1



## #leandrosoptions

MATTRESS DIMENSIONS (W × L)	80-90-100 cm x 200 cm	110-120-130 cm x 200 cm	140-150-160-170 cm x 200 cm	180-190-200 cm x 200 cm
Detachable headboard fabric	-	-	-	-
Detachable base fabric	$\checkmark$	$\checkmark$	$\checkmark$	$\checkmark$
Fabric or leather option	$\checkmark$	$\checkmark$	$\checkmark$	$\checkmark$
Leg option	$\checkmark$	$\checkmark$	$\checkmark$	$\checkmark$
Bed skirt option	$\checkmark$	$\checkmark$	$\checkmark$	$\checkmark$
POCKET 7 ZONES base option	$\checkmark$	$\checkmark$	$\checkmark$	$\checkmark$
BONNELL base option	$\checkmark$	$\checkmark$	$\checkmark$	$\checkmark$
EASE base option	$\checkmark$	$\checkmark$	$\checkmark$	$\checkmark$
STORAGE base option	$\checkmark$	$\checkmark$	$\checkmark$	$\checkmark$
EXTRA BED base option	$\checkmark$	-	-	-
RELAX SYSTEM SUPPORT base option	Available only in dimension (W) 80 & 90 x (L) 200	-	Available only with bed dimension 160x200 cm "adapts to the base 2 pcs in dimension (W) 80 X (L) 200 cm"	Available only with bed dimension 180x200 cm "adapts to the base 2 pcs in dimension (W) 90 X (L) 200 cm"
RELAX SYSTEM SUPPORT PLUS base option	Available only in dimension (W) 80 & 90 x (L) 200	-	Available only with bed dimension 160x200 cm "adapts to the base 2 pcs in dimension (W) 80 X (L) 200 cm"	Available only with bed dimension 180x200 cm "adapts to the base 2 pcs in dimension (W) 90 X (L) 200 cm"

#### Notes:

\* Beds with POCKET 7 ZONES BASE, BONNELL BASE & EASE BASE bases can adjust to A & B category bed legs. (page 242)

\* Beds with a STORAGE BASE can adjust category C bed legs and headboard heights can be modified. (page 243)

\* Beds with EXTRA BED BASE do not have legs and only a bed skirt can be adjusted - open pleat. (page 244)

\* Dimension deviation +/- 3 cm



We never stop discovering new ways to offer a wonderful sleep experience!



### contents

- Bed bases
   Bases accessories
- Sofa bed
   Armchair bed
- Bed stool
   Bed bench

239 Easy base

240 Bonnell base

241 Pocket 7 zones base

242 Storage base

243 Extra bed base

245

Relax system support plus

248-249

Bed skirts

244 Relax syst

Relax system support

### 246-247

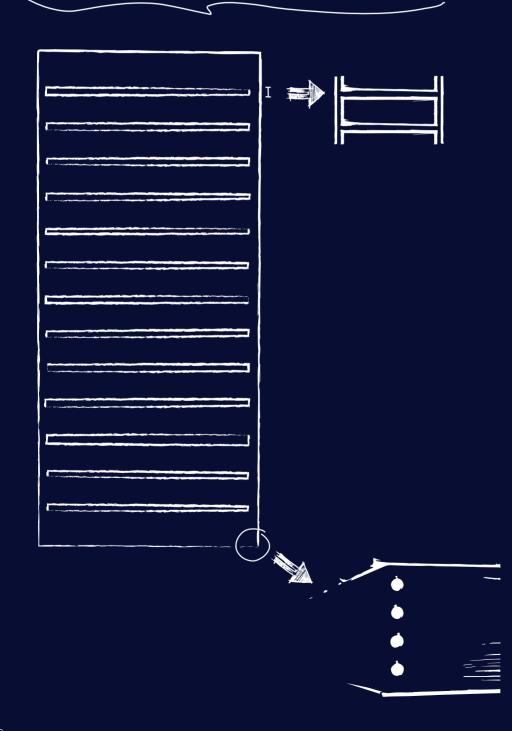
Bed base legs

### 251-259

- Sofa bed
- Armchair bed
- Bed stool
- Bed bench

The timeless value of handmade.

Made with taste by experienced craftsmen.





## easebase





Base height 20cm (+ foot height customer base selection) +/- deviation 1 cm due to use of natural materials



All types of bed skirts and bed legs can be adapted on the base. I pages. 242-245

Brake castor's wheels available on request, as well as with special links single base compound to create a double dimension . I page. 243

- FRAME Solid fir timber and base angle connection with cabins. This construction ensures excellent product quality and maximum durability over time.
- TOP LAYER BASE Solid timber boards with equal spacing which allows air circulation inside the base.

• ACCOPIATO PAD Special foam pad with foam material that allows ventilation of the base.

The inner materials are described in the order they are installed on the base.

## bonnellbase





Base height 20cm (+ foot height customer base selection) +/- deviation 1 cm due to use of natural materials



All types of bed skirts and bed legs can be adapted on the base. 1 pages. 242-245

Brake castor's wheels available on request, as well as with special links single base compound to create a double dimension . I page. 243

- FRAME Solid fir timber and base angle connection with cabins. This construction ensures excellent product quality and maximum durability over time.
- BOTTOM BASE LAYER Solid timber boards with equal spacing which allows air circulation inside the base.
- RUBBERIZED COIR LAYER The rubberized coir is a 100% natural product of high strength, derived from the extraction and processing of tropical coconut fibers, which are enriched with natural latex. It is an excellent natural material that ensures proper ventilation and antibacterial protection of the base.
- BONNELL SPRING UNIT 200B BONNELL type springs made from specially formulated European antioxidant steel. The rate of 116pcs per sq.m. is maintained.
- RUBBERIZED COIR LAYER

- THERMOBOND Sterile cotton fiber insulation filter that offers the most ideal insulation over springs.
- WOOL WAD A layer of wool for a healthy sleep. It is distinguished for its strong hypoallergenic action and its thermoregulatory properties.
- PURE COTTON FABRIC Made of 100% textile fibers of vegetable origin. The cotton used is produced without use of genetically modified seeds, pesticides and chemicals. It is hypoallergenic and anti-carcinogenic. Processed with anti-peeling treatment for maximum strength and slow-flammable. It is produced according to the European OEKO-TEX STANDARD 100.

### pocket 7 zonesbase





Base height 20cm (+ foot height customer base selection) +/- deviation 1 cm due to use of natural materials



All types of bed skirts and bed legs can be adapted on the base. 1 pages. 242-245

Brake castor's wheels available on request, as well as with special links single base compound to create a double dimension . I page. 243

- FRAME Solid fir timber and base angle connection with cabins. This construction ensures excellent product quality and maximum durability over time.
- BOTTOM BASE LAYER Solid timber boards with equal spacing which allows air circulation inside the base.
- RUBBERIZED COIR LAYER The rubberized coir is a 100% natural product of high strength, derived from the extraction and processing of tropical coconut fibers, which are enriched with natural latex. It is an excellent natural material that ensures proper ventilation and antibacterial protection of the base.
- 7 ZONE POCKET SPRING UNIT 500S Unit of independent springs type 7 zone pocket springs hosted separately in cloth pouches with different support zones, allowing optimum pressure distribution and excellent anatomy. The rate of 260pcs per sq. m. is maintained
- RUBBERIZED COIR LAYER

- THERMOBOND Sterile cotton fiber insulation filter that offers the most ideal insulation over springs.
- WOOL WAD A layer of wool for a healthy sleep. It is distinguished for its strong hypoallergenic action and its thermo regulatory properties.
- PURE COTTON FABRIC Made of 100% textile fibers of vegetable origin.

The cotton used is produced without use of genetically modified seeds, pesticides and chemicals. It is hypoallergenic and anti-carcinogenic.. Processed with anti-peeling treatment for maximum strength and slow-flammable. It is produced according to the European OEKO-TEX STANDARD 100.

Ö

FEATURES

## storagebase

Reinforced sides (cross beam) and wooden floor. Anatomical frame board with dense planking, 3 cm spacing Shock absorbers & heavy duty mechanisms Cross beam height (outwards) +/-30cm, (interior height) +/- 24cm Detachable fabrics Available with C series base bed legs I page 243 Produced in all desired dimensions Deviation +/-1 cm due to use of natural materials





Beds with storage mechanism are the smartest and most practical solution for more useful storage space as they are ideally designed to provide the possibility of using every inch of their interior surface.



### info

Base bed with sliding mechanism in order to have a double bed or two singles depending on the cas. It saves you valuable space after being saved easily under the first bed. Metal construction that guarantees durability over time.

### relax system

## support

- Foot electric adjustable via remote control.
- 5 adjustment zones for hardness, in central area.
- Frame height (+/-5cm without mechanism) (+/-18cm with mechanism)
- Endurance up to 120 Kgr
- lt is necessary to use
- a mattress without springs
- Special for people with mobility difficulties Available in dimensions 80x200 & 90x200cm



Base bed with electric reclining mechanisms that adapts to beds

by replacing the common boards.

It has 28 dense orthopedic birch planks which are supported by double rubber side joints.

### relax system

## supportplus

- Foot electric adjustable via remote control.
- 5 adjustment zones for hardness, in central area.
- Frame height (+/-8 cm without mechanism) (+/-19 cm with mechanism)
- Endurance up to 120 Kgr
- It is necessary to use a mattress without springs
- Special for people with mobility difficulties Available in dimensions 80x200 & 90x200cm



Base bed with electric reclining mechanisms that adapts to beds by replacing the common boards.

It has 28 dense orthopedic birch planks which are supported by double rubber side joints.

FEATURES





### ino

The wooden legs of the bases and the beds are made of solid beech wood and are available in different designs and colour shades..

C'

Series





01 Bed skirt with open pleat and decorative cord





02 Bed skirt with open pleat and decorative button

03 Bed skirt with open pleat





They cover all 4 sides of the base with no headboard. In case of headboard adjustment they cover the 3 open sides. \*There is the possibility of a different sewing option of the bed skirt.



04 Bed skirt with stitch cutter 05 Bed skirt closed





06 Simple bed skirt

### Comfort &

sofa bed

As experienced bed makers and experts in true sleep comfort, we apply the same rigorous standards to the process of designing and manufacturing sofas.

### flexibility

Using high technological inner mechanisms, we ensure maximum construction quality.

### sofa bed with sliding mechanism





A bed that has nothing to envy from this sofa. The sofa bed offers the absolute comfort of a double bed or the use of two single beds and the aesthetic superiority of a three-seat sofa

SOFA BED DIMENSIONS (width * depth * height)	206 cm * 88 cm * 92 cm	206 cm * 98 cm * 92 cm
OUTER OPEN DIMENSION (width * depth * height)	206 cm * 164 cm * 92 cm	206 cm * 184 cm * 92 cm
MATTRESS SIZE (width * length)	75 cm * 185 cm <i>(seat)</i> 75 cm * 182 cm <i>(sliding mechanism)</i>	85 cm * 185 cm ( <i>seat</i> ) 85 cm * 182 cm <i>(sliding mechanism)</i>

The above dimensions apply on arm thickness 10 cm · Ability to choose arm thickness 10-15-20 cm · Detachable fabrics · Dimension deviation +/- 3 cm.

### sofa bed bunk

### sofa becartemis





### infe

A comfortable sofa of high aesthetics which is easily transformed in a bunk that accommodates two people offering an extremely comfortable and restful sleep.

SOFA BED DIMENSIONS (width * depth * height)	225 cm * 102 cm * 95 cm
OUTER OPEN DIMENSION (width * depth * height)	225cm * 120 cm *175 cm
MATTRESS SIZE (width * length)	80 cm * 190 cm (top & bottom bunk bed)

Detachable fabrics · Dimension deviation +/- 3 cm · Maximum strength per bunk bed 110 Kgs

### folding sofa bed

## sofa beimyronas







Because of its functionally designed mechanism, the sofa Myron allows easy and fast conversion into a bed, utilizing your space. The ideal solution for all situations where maximum flexibility is required without compromises on comfort.

SOFA BED DIMENSIONS (width * depth * height)	135 cm * 104 cm * 93 cm	165 cm * 104 cm * 93 cm	185 cm * 104 cm * 93 cm	205 cm +104 cm + 93 cm	225 cm *104 cm *93 cm
OUTER OPEN DIMENSION (width * depth * height)	135 cm * 212 cm * 66 cm	165 cm * 212 cm * 66 cm	185 cm * 212 cm * 66 cm	205 cm * 212 cm * 66 cm	225cm * 212 cm * 66 cm
MATTRESS SIZE (width * length)	73 cm * 196 cm	103 cm * 196 cm	123 cm * 196 cm	143 cm * 196 cm	163 cm * 196 cm

The above dimensions apply on arm thickness 20 cm · Ability to choose arm thickness 10-15-20 cm · Detachable fabrics · Dimension deviation +/- 3 cm.

### armchair bed

### armchair becestia





When a high aesthetic armchair is transformed into a comfortable single bed, then "ESTIA" is made. Practical and elegant, it is fast and easy to convert into a comfortable single bed offering a relaxing and restful sleep.

ARMCHAIR BED DIMENSIONS (width * depth * height)	85 cm * 90 cm * 68 cm
OUTER OPEN DIMENSION (width * depth * height)	85cm * 226 cm * 68 cm
MATTRESS SIZE (width * length)	76 cm 🔹 194 cm

· Detachable fabrics · Dimension deviation +/- 2 cm

### armchair bed





Design is more valuable when you can combine it with smart functionality. Practical and comfortable armchair, easily converted into single bed.



· Detachable fabrics · Dimension deviation +/- 2 cm

### bed stool

## bed stoolismini



Discover Ismini a stool of unique aesthetic that hides much more inside. In fact, it hides a comfortable single bed of excellent quality and great comfort!

BED STOOL DIMENSIONS (width * depth * height)	75 cm * 75 cm * 45 cm	85 cm * 75 cm * 45 cm
OUTER OPEN DIMENSION (width * depth * height)	75 cm * 198 cm * 45 cm	85 cm * 198 cm * 45 cm
MATTRESS SIZE (width * length)	75 cm * 198 cm	85 cm * 198 cm

· Detachable fabrics · Dimension deviation +/- 1 cm

### bed stool



Design is more valuable when you can combine it with smart functionality. Themis stool is the perfect solution when space capacity must be combined with excellent design and above all, with absolute comfort.

BED STOOL DIMENSIONS (width * depth * height)	76 cm * 74 cm * 46 cm
OUTER OPEN DIMENSION (width * depth * height)	76 cm * 211 cm * 46 cm
MATTRESS SIZE (width * length)	76 cm * 194 cm

· Detachable fabrics · Dimension deviation +/- 1 cm

### bed bench





### bed bench





Produced in a wide variety of fabrics and colours. Class A & B legs can be adjusted 1 page 242 Length 120 cm x Depth 50 cm x Height 46 cm Dimension deviation +/-1 cm.



areti



### GRECO STROM

QUALITY SINCE 1964

ATHENS MATTESSES LTD "GRECO STROM" a purely Greek company, has been involved in the manufacturing of mattresses, beds and sleep products for over 56 years while successfully operating in hotel, medical, marine and hospital equipment, as well as with absolute respect and sensitivity in baby sleep products.



For further information visit our homepage!

### www.grecostrom.gr



QUALITY SINCE 1964

Take a look at our products at one of our many points of sale

N

Click here!

End of Makrigiannis str.| Mandra Attica, 19600 Athens - Greece | T. +30 210 55 52000 | E. sales@grecostrom.gr